# **MODULO CHANDELIER GRID 11**

### FINISH

antique bronze with smoked kiln cast glass and opal glass bronze with smoked kiln cast glass and opal glass satin brass with smoked kiln cast glass and opal glass

## DIMENSIONS (body of fixture)

1665 x 1050 x 100 mm (w x d x h)

#### WEIGHT

18kg (39.7lbs) please ensure ceiling structure is strong enough to support the weight of the light

## OVERALL DROP

minimum 145 mm supplied with 2 x 1000mm drop rod (12.7mm dia) as standard (adjustable on site)

#### ILLUMINATION

220-240v - integrated mains LED - 49.5w - 2700k 110-130v - integrated mains LED - 49.5w - 2700k

#### DIMMING

trailing edge dimmable / phase cut (rotary dimmer) - standard DALI option available (220-240v only)

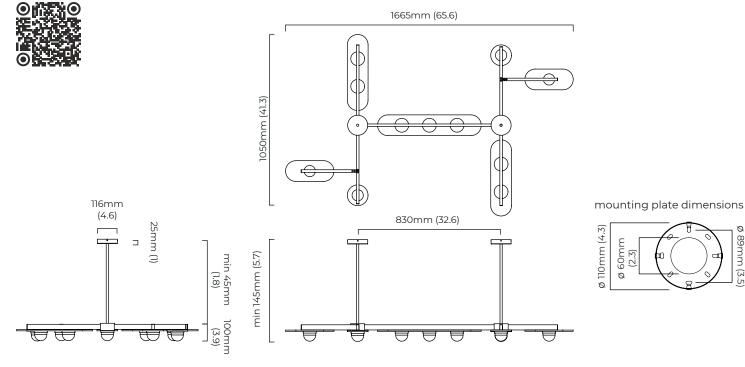
# CEILING ROSE / PLATE

round ceiling rose - ø 116 x 25 mm (dia x h)

## CERTIFICATION



## VIEW ON WEBSITE



\*Diagrams are not to scale.



89mm (3.5

# MODULO CHANDELIER GRID 11 - DALI-A

#### FINISH

antique bronze with smoked kiln cast glass and opal glass bronze with smoked kiln cast glass and opal glass satin brass with smoked kiln cast glass and opal glass

## DIMENSIONS (body of fixture)

1665 x 1050 x 100 mm (w x d x h)

## WEIGHT

18kg (39.7lbs) please ensure ceiling structure is strong enough to support the weight of the light

## OVERALL DROP

minimum 145 mm supplied with 2 x 1000mm drop rod (12.7mm dia) as standard (adjustable on site)

#### ILLUMINATION

220-240v - integrated mains LED - 49.5w - 2700k DALI converter to be installed in the ceiling cavity

#### DIMMING

DALI compatible

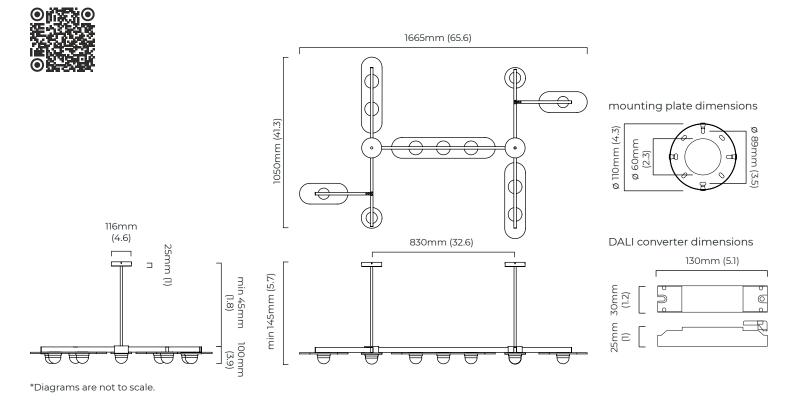
# CEILING ROSE / PLATE

round ceiling rose - ø 116 x 25 mm (dia x h)

## CERTIFICATION



## VIEW ON WEBSITE





# MODULO CHANDELIER GRID 11 - DALI-B

#### FINISH

antique bronze with smoked kiln cast glass and opal glass bronze with smoked kiln cast glass and opal glass satin brass with smoked kiln cast glass and opal glass

## DIMENSIONS (body of fixture)

1665 x 1050 x 100 mm (w x d x h)

## WEIGHT

18kg (39.7lbs) please ensure ceiling structure is strong enough to support the weight of the light

## OVERALL DROP

minimum 155 mm supplied with 2 x 1000mm drop rod (12.7mm dia) as standard (adjustable on site)

#### ILLUMINATION

220-240v - integrated mains LED - 49.5w - 2700k DALI converter to be installed in the ceiling rose

#### DIMMING

DALI compatible

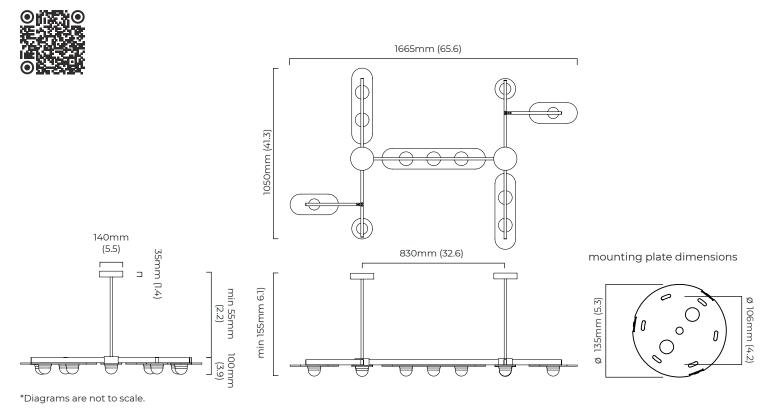
## CEILING ROSE / PLATE

round ceiling rose - ø 140 x 35 mm (dia x h)

## CERTIFICATION



## VIEW ON WEBSITE





# **MODULO CHANDELIER GRID 11**

## MODULO CHANDELIER GRID 11

SKU NUMBER	FINISH DESCRIPTION	VOLTAGE
MODCH11ABSKMO-240	antique bronze with smoked kiln cast glass and opal glass	220 - 240V
MODCH11BZSKMO-240	bronze with smoked kiln cast glass and opal glass	220 - 240V
MODCH11SBSKMO-240	satin brass with smoked kiln cast glass and opal glass	220 - 240V
MODCH11ABSKMO-110	antique bronze with smoked kiln cast glass and opal glass	110 - 130V
MODCH11BZSKMO-110	bronze with smoked kiln cast glass and opal glass	110 - 130V
MODCH11SBSKMO-110	satin brass with smoked kiln cast glass and opal glass	110 - 130V

## MODULO CHANDELIER GRID 11 - DALI-A

SKU NUMBER	FINISH DESCRIPTION	TYPE OF DALI	VOLTAGE
MODCH11ABSKMO-DALIA-240	antique bronze with smoked kiln cast glass and opal glass shades	DALI A included - For lights that do not require aesthetic alterations. Dali can be fitted inside the ceiling/wall cavity	220 - 240V
MODCH11BZSKMO-DALIA-240	bronze with smoked kiln cast glass and opal glass shades	DALI A included - For lights that do not require aesthetic alterations. Dali can be fitted inside the ceiling/wall cavity	220 - 240V
MODCH11SBSKMO-DALIA-240	satin brass with smoked kiln cast glass and opal glass shades	DALI A included - For lights that do not require aesthetic alterations. Dali can be fitted inside the ceiling/wall cavity	220 - 240V

## MODULO CHANDELIER GRID 11 - DALI-B

SKU NUMBER	FINISH DESCRIPTION	TYPE OF DALI	VOLTAGE
MODCH11ABSKMO-DALIB-240	antique bronze with smoked kiln cast glass and opal glass shades	DALI B included - The light will feature a deeper ceiling/wall rose. For use when there is no space in the existing ceiling/wall cavity	220 - 240V
MODCH11BZSKMO-DALIB-240	bronze with smoked kiln cast glass and opal glass shades	DALI B included - The light will feature a deeper ceiling/wall rose. For use when there is no space in the existing ceiling/wall cavity	220 - 240V
MODCH11SBSKMO-DALIB-240	satin brass with smoked kiln cast glass and opal glass shades	DALI B included - The light will feature a deeper ceiling/wall rose. For use when there is no space in the existing ceiling/wall cavity	220 - 240V